











EY 2022 AMCAS Medical School Admission Report

Executive Summary

The following report examines the matriculation metrics for students who entered an AMCAS affiliated Medical School in 2022.

Contents

Medical School Data Overview	2
Overview of Texas Private Medical Schools	2
Medical Schools Matriculated To	3
Primary Major Analysis of Matriculated Students	5
Overall GPA Analysis	6
Overall GPA vs. Matriculated Students	6
Overall GPA vs. Applicants	6
Science GPA Analysis	7
Science GPA vs. Matriculated Students	7
Science GPA vs. Applicants	7
School Matriculated to vs. GPA	8
School Matriculated to vs. Overall GPA	8
School Matriculated to vs. Science GPA	10
MCAT Analysis	12
MCAT vs. Matriculated Students	12
MCAT vs. Applicants	12
School Matriculated to vs. MCAT	13
Matriculated Students Overall GPA vs. MCAT	15
Matriaulated Ctudents Calenas CDA va MOAT	4.5

Medical School Data Overview

According to the data, over half of the students to who applied to AMCAS-affiliated medical schools matriculated.

Applied to AMCAS	Total accepted to an	Matriculated to	Matriculated to
	AMCAS medical	AMCAS-medical	TMDSAS-medical
	school	schools	schools
520	287 (55%)	55 (19%)	221 (77%)

Overview of Texas Private Medical Schools

Data below represents the Texas Christian University.

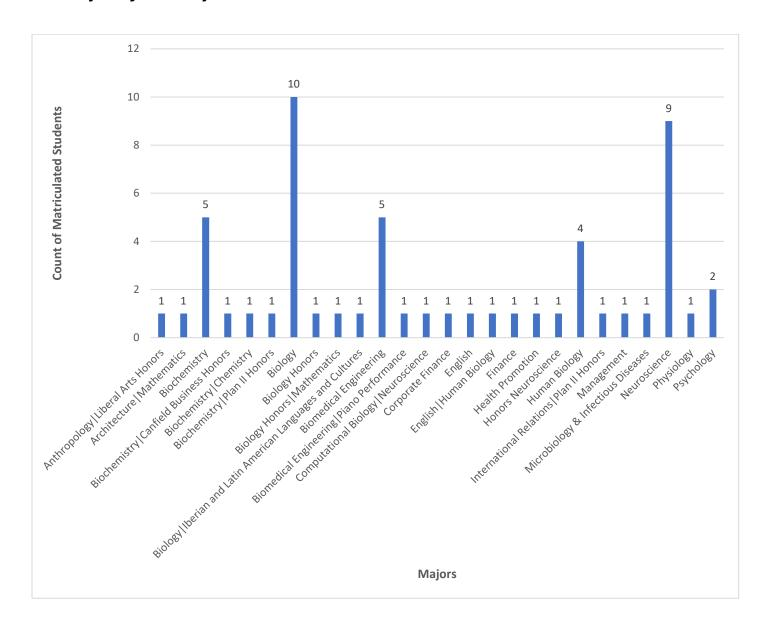
School Name	Applied	Offers Extended	Matriculated
TCU	213	n/a	3

Medical Schools Matriculated To

	Total # Students Matriculated
Albert Einstein College of Medicine	1
Anne Burnett Marion School of Medicine at TCU	3
Boston University Aram V. Chobanian & Edward Avedisian School of Medicine	1
Brody School of Medicine at East Carolina University	1
Chicago Medical School at Rosalind Franklin University of Medicine & Science	1
Columbia University Vagelos College of Physicians and Surgeons	2
Cooper Medical School of Rowan University	3
Creighton University School of Medicine	3
Eastern Virginia Medical School	1
Hackensack Meridian School of Medicine	1
Harvard Medical School	1
Icahn School of Medicine at Mount Sinai	1
Johns Hopkins University School of Medicine	1
Keck School of Medicine of the University of Southern California	1
Loma Linda University School of Medicine	1
Louisiana State University School of Medicine in New Orleans	1
Loyola University Chicago Stritch School of Medicine	1
Medical College of Wisconsin	1
Medical University of South Carolina College of Medicine	1
Meharry Medical College	2
Northeast Ohio Medical University	1
NYU Grossman School of Medicine	2
Oakland University William Beaumont School of Medicine	1
Perelman School of Medicine at the University of Pennsylvania	1
Ponce Health Sciences University School of Medicine	1

Rutgers New Jersey Medical School	1
State University of New York Upstate Medical University Alan and Marlene Norton College of Medicine	1
Tufts University School of Medicine	1
Tulane University School of Medicine	1
Uniformed Services University of the Health Sciences F. Edward Hebert School of Medicine	2
University of Arkansas for Medical Sciences College of Medicine	1
University of California, Los Angeles David Geffen School of Medicine	1
University of Chicago Division of the Biological Sciences The Pritzker School of Medicine	1
University of Colorado School of Medicine	3
University of Massachusetts T.H. Chan School of Medicine	1
University of Miami Leonard M. Miller School of Medicine	1
University of Nevada, Reno School of Medicine	1
University of Pittsburgh School of Medicine	1
University of South Carolina School of Medicine Columbia	1
University of Virginia School of Medicine	1
USF Health Morsani College of Medicine	1
Wayne State University School of Medicine	1
Yale School of Medicine	1
Total Matriculants to AMCAS Schools	55

Primary Major Analysis of Matriculated Students

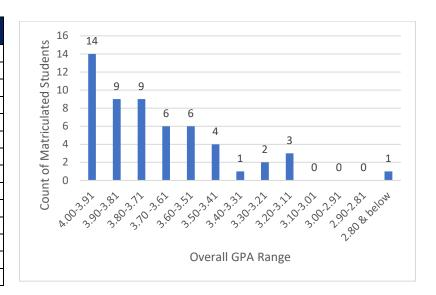


Overall GPA Analysis

The following data tables analyze the relationship between Overall GPA and number of matriculated students and applicants.

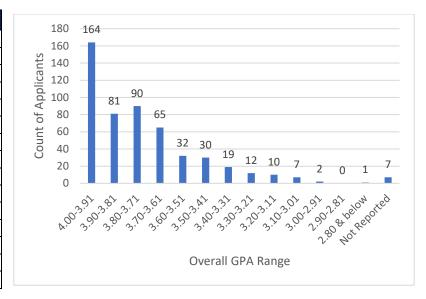
Overall GPA vs. Matriculated Students

GPA	n	%
4.00-3.91	14	25%
3.90-3.81	9	16%
3.80-3.71	9	16%
3.70 -3.61	6	11%
3.60-3.51	6	11%
3.50-3.41	4	7%
3.40-3.31	1	2%
3.30-3.21	2	4%
3.20-3.11	3	5%
3.10-3.01	0	0%
3.00-2.91	0	0%
2.90-2.81	0	0%
2.80 & below	1	2%
Total	55	100%



Overall GPA vs. Applicants

GPA	n	%
4.00-3.91	164	32%
3.90-3.81	81	16%
3.80-3.71	90	17%
3.70-3.61	65	13%
3.60-3.51	32	6%
3.50-3.41	30	6%
3.40-3.31	19	4%
3.30-3.21	12	2%
3.20-3.11	10	2%
3.10-3.01	7	1%
3.00-2.91	2	0%
2.90-2.81	0	0%
2.80 & below	1	0%
Not Reported	7	1%
Total	520	100%

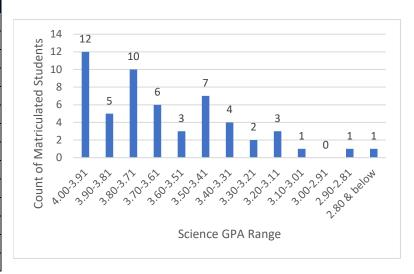


Science GPA Analysis

The following data tables analyze the relationship between Science GPA and number of matriculated students and applicants.

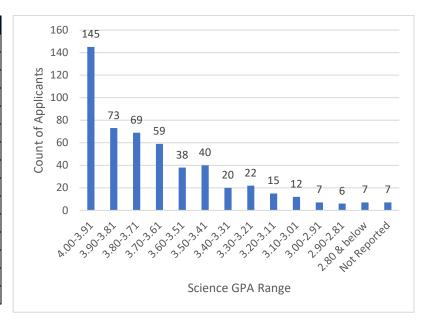
Science GPA vs. Matriculated Students

GPA	n	%
4.00-3.91	12	22%
3.90-3.81	5	9%
3.80-3.71	10	18%
3.70-3.61	6	11%
3.60-3.51	3	5%
3.50-3.41	7	13%
3.40-3.31	4	7%
3.30-3.21	2	4%
3.20-3.11	3	5%
3.10-3.01	1	2%
3.00-2.91	0	0%
2.90-2.81	1	2%
2.80 & below	1	2%
Total	55	100%



Science GPA vs. Applicants

GPA	n	0/0
4.00-3.91	145	28%
3.90-3.81	73	14%
3.80-3.71	69	13%
3.70-3.61	59	11%
3.60-3.51	38	7%
3.50-3.41	40	8%
3.40-3.31	20	4%
3.30-3.21	22	4%
3.20-3.11	15	3%
3.10-3.01	12	2%
3.00-2.91	7	1%
2.90-2.81	6	1%
2.80 & below	7	1%
Not Reported	7	1%
Grand Total	520	100%



School Matriculated to vs. GPA

The following data tables analyze the relationship between Overall & Science GPA's and which schools matriculated students attended.

School Matriculated to vs. Overall GPA

School Matriculated to vs. Overall GPA														
							Ove	erall G	PA					
		4.00 - 3.91	3.90 - 3.81	3.80 - 3.71	3.70 - 3.61	3.60 - 3.51	3.50 - 3.41	3.40 - 3.31	3.30 - 3.21	3.20 - 3.11	3.10 - 3.01	3.00 - 2.91	2.90 - 2.81	2.80 & below
	Albert Einstein College of Medicine		1											
	Anne Burnett Marion School of Medicine at TCU		1	1						1				
	Boston University Aram V. Chobanian & Edward Avedisian School of Medicine						1							
	Brody School of Medicine at East Carolina University					1								
	Chicago Medical School at Rosalind Franklin University of Medicine & Science									1				
	Columbia University Vagelos College of Physicians and Surgeons	2												
	Cooper Medical School of Rowan University	2				1								
ted to	Creighton University School of Medicine		1	2										
ricula	Eastern Virginia Medical School							1						
School Matriculated to	Hackensack Meridian School of Medicine				1									
Scho	Harvard Medical School	1												
	Icahn School of Medicine at Mount Sinai			1										
	Johns Hopkins University School of Medicine	1												
	Keck School of Medicine of the University of Southern California						1							
	Loma Linda University School of Medicine				1									
	Louisiana State University School of Medicine in New Orleans		1											
	Loyola University Chicago Stritch School of Medicine			1										
	Medical College of Wisconsin		1											
	Medical University of South Carolina College of Medicine			1										

School Matriculated to vs Overall GPA Continued													
Meharry Medical College				1		1							
Northeast Ohio Medical University									1				
NYU Grossman School of Medicine	2												
Oakland University William													
Beaumont School of Medicine		1											
Perelman School of Medicine at the	1												
University of Pennsylvania													
Ponce Health Sciences University					1								
School of Medicine					_								
Rutgers New Jersey Medical School													1
State University of New York								_					
Upstate Medical University Alan and								1					
Marlene Norton College of Medicine Tufts University School of Medicine		1											
Tulane University School of		Т											
Medicine								1					
Uniformed Services University of the													
Health Sciences F. Edward Hebert			1	1									
School of Medicine													
University of Arkansas for Medical		1											
Sciences College of Medicine													
University of California, Los Angeles					1								
David Geffen School of Medicine													
University of Chicago Division of the Biological Sciences The Pritzker	1												
School of Medicine	_												
University of Colorado School of				4	4	1							
Medicine				1	1	1							
University of Massachusetts T.H.				1									
Chan School of Medicine													
University of Miami Leonard M. Miller School of Medicine	1												
University of Nevada, Reno School													
of Medicine			1										
University of Pittsburgh School of													
Medicine	1						L						L
University of South Carolina School	1												
of Medicine Columbia	_												
University of Virginia School of		1											
Medicine USE Health Morsani College of													
USF Health Morsani College of Medicine			1										
Wayne State University School of													
Medicine					1								
Yale School of Medicine	1												
	91	81	_	1	1	1	31	1	1	1	91	81	»C
	က်	3.	3.71	3.61	3.51	3.41	ა.	3.21	3.11	3.01	2.	2	below
	- 00	- 06	- 08	3.70 -	- 09	- 09	- 40 -	.30 -	3.20 -	3.10 -	- 00	- 06	≪
	0.4	3.5	3.8		3.6	3.5	3.4	3.3	, v	`_	3.0	2.9	2.80

School Matriculated to vs. Science GPA

		Science GPA												
		4.00 - 3.91	3.90 - 3.81	3.80 - 3.71	3.70 - 3.61	3.60 - 3.51	3.50 - 3.41	3.40 - 3.31	3.30 - 3.21	3.20 - 3.11	3.10 - 3.01	3.00 - 2.91	2.90 - 2.81	2.80 & below
	Albert Einstein College of Medicine		1											
	Anne Burnett Marion School of Medicine at TCU			2						1				
	Boston University Aram V. Chobanian & Edward Avedisian School of Medicine								1					
	Brody School of Medicine at East Carolina University				1									
	Chicago Medical School at Rosalind Franklin University of Medicine & Science									1				
	Columbia University Vagelos College of Physicians and Surgeons	2												
	Cooper Medical School of Rowan University	1	1				1							
t 5	Creighton University School of Medicine			2	1									
ated	Eastern Virginia Medical School							1						
atricula	Hackensack Meridian School of Medicine				1									
M	Harvard Medical School	1												
School Matriculated to	Icahn School of Medicine at Mount Sinai					1								
	Johns Hopkins University School of Medicine	1												
	Keck School of Medicine of the University of Southern California								1					
	Loma Linda University School of Medicine			1										
	Louisiana State University School of Medicine in New Orleans		1											
	Loyola University Chicago Stritch School of Medicine				1									
	Medical College of Wisconsin			1										
	Medical University of South Carolina College of Medicine			1										
	Meharry Medical College						1	1						
	Northeast Ohio Medical University										1			
	NYU Grossman School of Medicine	2												

School Matriculated to vs Science GPA Continued

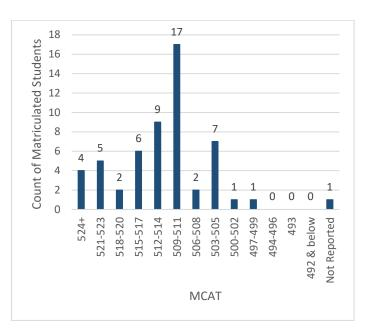
						l	1	1						
	Oakland University William Beaumont School of Medicine		1											
_	Perelman School of Medicine at the	1												
	University of Pennsylvania	1												
	Ponce Health Sciences University						1							
_	School of Medicine Rutgers New Jersey Medical School													1
_	<u> </u>													1
	State University of New York Upstate Medical University Alan and												1	
	Marlene Norton College of Medicine												_	
_	Tufts University School of Medicine		1											
	Tulane University School of									1				
_	Medicine Uniformed Services University of													
	the Health Sciences F. Edward					1	1							
	Hebert School of Medicine					_	_							
	University of Arkansas for Medical			1										
_	Sciences College of Medicine			_										
	University of California, Los Angeles David Geffen School of Medicine						1							
_	University of Chicago Division of the													
	Biological Sciences The Pritzker	1												
_	School of Medicine													
	University of Colorado School of						1	2						
_	Medicine University of Massachusetts T.H.													
	Chan School of Medicine				1									
_	University of Miami Leonard M.	1												
_	Miller School of Medicine	1												
	University of Nevada, Reno School of Medicine			1										
_	University of Pittsburgh School of													
	Medicine	1												
	University of South Carolina School	1												
_	of Medicine Columbia													
	University of Virginia School of Medicine				1									
	USF Health Morsani College of													
	Medicine					1								
	Wayne State University School of						1							
_	Medicine						_							
	Yale School of Medicine			1										
		91	81	71	61	51	17	31	.21	11	.01	91	81	below
		- 3.6	- 3.8	- 3.71	- 3.6	- 3.5	- 3.41	- 3.31	- 3.2	- 3.11	- 3.0	- 2.9	- 2.	r be
		00	. 06.	80	20	. 09.	20	40	30	20	10	00:	06	30 &
		4.	3.	3.	3.	33	3.	33	3.	3.	3.	Ω,	2.	2.80

MCAT Analysis

The following data tables analyzes the relationship between MCAT scores and amount of matriculated students, schools matriculated to, and Overall and Science GPA's.

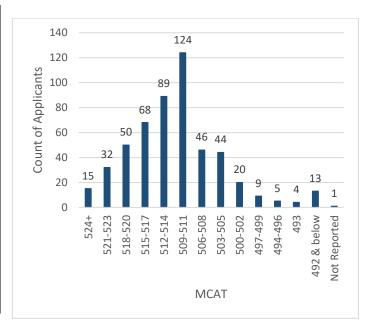
MCAT vs. Matriculated Students

MCAT	n	0/0
524+	4	7%
521-523	5	9%
518-520	2	4%
515-517	6	11%
512-514	9	16%
509-511	17	31%
506-508	2	4%
503-505	7	13%
500-502	1	2%
497-499	1	2%
494-496	0	0%
493	0	0%
492 & below	0	0%
Not Reported	1	2%
Total	55	100%



MCAT vs. Applicants

MCAT	n	%				
524+	15	3%				
521-523	32	6%				
518-520	50	10%				
515-517	68	13%				
512-514	89	17%				
509-511	124	24%				
506-508	46	9%				
503-505	44	8%				
500-502	20	4%				
497-499	9	2%				
494-496	5	1%				
493	4	1%				
492 & below	13	3%				
Not Reported	1	0%				
Total	520	100%				



School Matriculated to vs. MCAT

		MCAT													
		524+	521-523	518-520	515-517	512-514	509-511	506-508	503-505	500-502	497-499	494-496	493	492 & below	Not reported
	Albert Einstein College of Medicine					1									
	Anne Burnett Marion School of Medicine at TCU						1		2						
	Boston University Aram V. Chobanian & Edward Avedisian School of Medicine					1									
	Brody School of Medicine at East Carolina University				1										
	Chicago Medical School at Rosalind Franklin University of Medicine & Science				1										
	Columbia University Vagelos College of Physicians and Surgeons	1	1												
	Cooper Medical School of Rowan University						3								
	Creighton University School of Medicine				1		2								
0	Eastern Virginia Medical School						1								
ated t	Hackensack Meridian School of Medicine					1									
tricul	Harvard Medical School		1												
ol Ma	Icahn School of Medicine at Mount Sinai														1
School Matriculated to	Johns Hopkins University School of Medicine		1												
	Keck School of Medicine of the University of Southern California						1								
	Loma Linda University School of Medicine					1									
	Louisiana State University School of Medicine in New Orleans						1								
	Loyola University Chicago Stritch School of Medicine									1					
	Medical College of Wisconsin							1							
	Medical University of South Carolina College of Medicine					1									
	Meharry Medical College								1		1				
	Northeast Ohio Medical University								1						
	NYU Grossman School of Medicine	2													

	kland University William Beaumont ool of Medicine					1									
	elman School of Medicine at the versity of Pennsylvania		1												
	nce Health Sciences University School Medicine						1								
Rut	gers New Jersey Medical School								1						
Me	te University of New York Upstate dical University Alan and Marlene rton College of Medicine							1							
Tuf	ts University School of Medicine						1								
Tula	ane University School of Medicine						1								
Hea	formed Services University of the alth Sciences F. Edward Hebert School Medicine					2									
	versity of Arkansas for Medical ences College of Medicine						1								
	versity of California, Los Angeles vid Geffen School of Medicine			1											
Biol	versity of Chicago Division of the logical Sciences The Pritzker School of dicine	1													
	versity of Colorado School of dicine				1		2								
	versity of Massachusetts T.H. Chan ool of Medicine						1								
	versity of Miami Leonard M. Miller ool of Medicine				1										
	versity of Nevada, Reno School of dicine				1										
	versity of Pittsburgh School of dicine					1									
	versity of South Carolina School of dicine Columbia						1								
Uni	versity of Virginia School of Medicine	_							1						
USF	Health Morsani College of Medicine			1											
	yne State University School of dicine								1						
Yale	e School of Medicine		1												
		524+	521-523	518-520	515-517	512-514	509-511	506-508	503-505	500-502	497-499	494-496	493	492 & below	Not reported

Matriculated Students Overall GPA vs. MCAT

		Overall GPA												
		4.00-3.91	3.90-3.81	3.80-3.71	3.70-3.61	3.60-3.51	3.50-3.41	3.40-3.31	3.30-3.21	3.20-3.11	3.10-3.01	3.00-2.91	2.90-2.81	2.80 & below
	524+	4												
	521-523	5												
	518-520			1		1								
	515-517	1		2		1	1			1				
	512-514	1	2	2	3		1							
MCAT	509-511	3	5	1	2	3	1	1	1					
MC	506-508		1						1					
	503-505		1	1		1	1			2				1
	500-502			1										
	497-499				1									
	494-496													
	493													
	492 & below													
	Not reported	·		1	·			·			·			_

Matriculated Students Science GPA vs. MCAT

		Science GPA												
		4.00-3.91	3.90-3.81	3.80-3.71	3.70-3.61	3.60-3.51	3.50-3.41	3.40-3.31	3.30-3.21	3.20-3.11	3.10-3.01	3.00-2.91	2.90-2.81	2.80 & Below
	524+	4												
	521-523	4		1										
	518-520					1	1							
	515-517	1		2	1			1		1				
	512-514	1	2	2	1	1	1		1					
E.	509-511	2	3	3	2		3	2	1	1				
MCAT	506-508			1									1	
2	503-505			1	1		1	1		1	1			1
	500-502				1									
	497-499						1							
	494-496													
	493													
	Not reported					1								