











EY 2022 Pharmacy School Admission Report

Executive Summary

The following report examines the matriculation metrics for students who entered Pharmacy School in 2022.

Contents

Pharmacy School Data Overview	2
Pharmacy Schools Matriculated To	
Overall GPA Analysis	3
Science GPA Analysis	4
School Matriculated to Analysis	5
School Matriculated to vs. Overall GPA	5
School Matriculated to vs. Science GPA	6

Pharmacy School Data Overview

The following tables and charts show the applicant data for PharmCAS. Over two-thirds of UT Austin Applicants matriculated to pharmacy school.

Applied	Accepted	Matriculated
52	47	45 (87%)

Pharmacy Schools Matriculated To

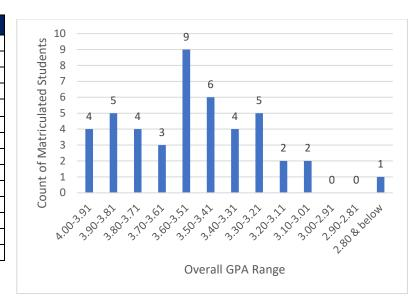
rnannacy	Schools Matriculated to	
		Total # Students Matriculated
	Creighton University	1
	Texas A&M University	2
	The University of North Carolina at Chapel Hill	2
0 L	The University of Texas at Austin	30
School Matriculated T	The University of Texas at Tyler	1
atricu	University of Houston	4
M loo	University of Illinois Chicago	1
Sch	University of North Texas Health Science Center	1
	University of Southern California	1
	University of the Incarnate Word	2
	Total	45

Overall GPA Analysis

The following data tables analyze the relationship between Overall GPA and number of offers received, number of schools applied to, and primary major.

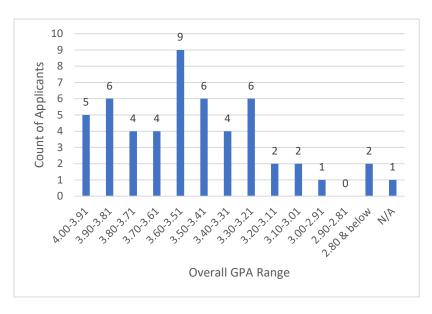
Overall GPA vs. Matriculated Students

GPA	n	%
4.00 - 3.91	4	9%
3.90 - 3.81	5	11%
3.80 - 3.71	4	9%
3.70 - 3.61	3	7%
3.60 - 3.51	9	20%
3.50 - 3.41	6	13%
3.40 - 3.31	4	9%
3.30 - 3.21	5	11%
3.20 - 3.11	2	4%
3.10 - 3.01	2	4%
3.00 - 2.91	0	0%
2.90 – 2.81	0	0%
2.80 & below	1	2%
Total	45	100%



Overall GPA vs. Applicants

GPA	n	0/0
4.00 - 3.91	5	10%
3.90 - 3.81	6	12%
3.80 - 3.71	4	8%
3.70 - 3.61	4	8%
3.60 - 3.51	9	17%
3.50 - 3.41	6	12%
3.40 - 3.31	4	8%
3.30 - 3.21	6	12%
3.20 - 3.11	2	4%
3.10 - 3.01	2	4%
3.00 - 2.91	1	2%
2.90 - 2.81	0	0%
2.80 & below	2	4%
Not reported	1	2%
Total	52	100%

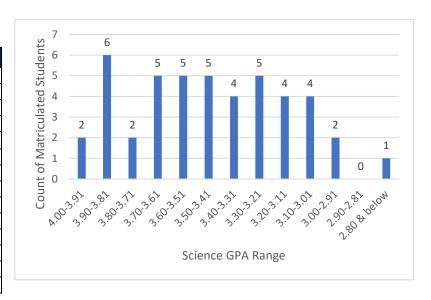


Science GPA Analysis

The following data tables analyze the relationship between Science GPA and number of offers received, number of schools applied to, and primary major.

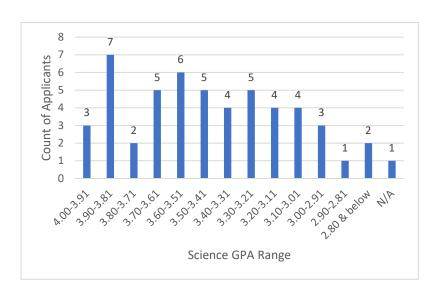
Science GPA vs. Matriculated Students

GPA	n	%
4.00 - 3.91	2	4%
3.90 - 3.81	6	13%
3.80 - 3.71	2	4%
3.70 - 3.61	5	11%
3.60 - 3.51	5	11%
3.50 - 3.41	5	11%
3.40 - 3.31	4	9%
3.30 - 3.21	5	11%
3.20 - 3.11	4	9%
3.10 - 3.01	4	9%
3.00 - 2.91	2	4%
2.90 - 2.81	0	0%
2.80 - 2.71	1	2%
Total	45	100%



Science GPA vs. Applicants

GPA	n	%
4.00 - 3.91	3	6%
3.90 - 3.81	7	13%
3.80 - 3.71	2	4%
3.70 - 3.61	5	10%
3.60 - 3.51	6	12%
3.50 - 3.41	5	10%
3.40 - 3.31	4	8%
3.30 - 3.21	5	10%
3.20 - 3.11	4	8%
3.10 - 3.01	4	8%
3.00 - 2.91	3	6%
2.90 - 2.81	1	2%
2.80 & below	2	4%
Not reported	1	2%
Total	52	100%



School Matriculated to Analysis

The following data tables analyze primary major, overall GPA, and science GPA as related to the school matriculated to.

School Matriculated to vs. Overall GPA

				Overall GPA										
		4.00 – 3.91	3.90 – 3.81	3.80 – 3.71	3.70 – 3.61	3.60 – 3.51	3.50 – 3.41	3.40 – 3.31	3.30 – 3.21	3.20 – 3.11	3.10 – 3.01	3.00 – 2.91	2.90 – 2.81	2.80 & below
	Creighton University										1			
	Texas A&M University					1	1							
	The University of North Carolina at Chapel Hill					1	1							
to	The University of Texas at Austin	4	4	4	2	4	3	4	2	1	1			1
School Matriculated to	The University of Texas at Tyler								1					
Matri	University of Houston		1		1	1			1					
School	University of Illinois Chicago						1							
	University of North Texas Health Science Center									1				
	University of Southern California					1								
	University of the Incarnate Word					1			1					

School Matriculated to vs. Science GPA

			Science GPA											
		4.00 – 3.91	3.90 – 3.81	3.80 – 3.71	3.70 – 3.61	3.60 – 3.51	3.50 – 3.41	3.40 – 3.31	3.30 – 3.21	3.20 – 3.11	3.10 – 3.01	3.00 – 2.91	2.90 – 2.81	2.80 & below
	Creighton University									1				
	Texas A&M University					1		1						
	The University of North Carolina at Chapel Hill					1		1						
to	The University of Texas at Austin	2	5	2	4	3	3	1	4	3	1	1		1
ulated	The University of Texas at Tyler											1		
Natric	University of Houston		1		1			1			1			
School Matriculated to	University of Illinois Chicago						1							
S	University of North Texas Health Science Center										1			
	University of Southern California								1					
	University of the Incarnate Word						1				1			